



Why Choose Regency?

An exceptional fire, custom elegance and controllable heat are just a few reasons to make a Regency fire part of your family.

In 1979, I founded Regency Fireplace Products with a mission to produce the finest fireplace products available anywhere. As a result, Regency has been honoured with awards for exceptional aesthetics and performance and is known as the premium brand around the world. We have been dedicated to providing Australia & New Zealand with Regency fires for over 20 years: committed to creating products that promote comfort and peace of mind.

I am so confident in the quality workmanship, the finest materials and durable heavy-duty construction invested in each and every product, that I offer a Limited Lifetime Warranty. Invite the comfort, efficiency and style of a Regency gas or wood fire into your home and enjoy quality time for a lifetime – I guarantee it.

Robert Little *Founder & CEO*





Index

	Direct Vent Gas Fireplaces	
\bigcirc	Inbuilt Wood Fireplaces	
\bigcirc		
\bigcirc	Outdoor Gas Fires	
\bigcirc		
\bigcirc	Technical Specifications	
\bigcirc		
	Accessories and Warranty	

GF1500LST Greenfire Extra Large See-Through Gas Fireplace

There are 2 sides to every fire. The Regency GF1500LST gives you 2x the viewing area and 2x the control. With an artistically designed driftwood log set, that provides a unique view on each side; you can now benefit from maximum heat and maximum flame, in 2 different spaces.

STANDARD FEATURES


- Wide see-through landscape fire with driftwood log set, viewable from each side
- Realistic ceramic glowing ember bed, viewable 0 from each side
- Black enamel reflective side panels 0
- Two 3-speed fans, one on each side Ο
- Electronic ignition 0
- RF Remote control allows you to independently 0 operate each fan
- High quality dress guard, on each side 0
- Dual heat output allows you to control which 0 area is better suited for higher heat
- Direct vent room sealed technology 0

GF1500LST Technical Specifications on Page 22.

OPTIONS


- Contemporary door frame & fascia in black or brushed 0 stainless steel
- 0 Premium glass fascia in black
- Clean edge finish option (no fascia required)
- 15mm trim for clean edge finish 0
- Black or stainless steel inner door frame to mix and match Ο
- Optional framing kit for ease of installation 0
- LPG/ULPG conversion kits Ο
- Horizontal or vertical flue options Ο
- AstroCap[™] Venting System for horizontal termination 0
- Heat distribution kit & air duct to distribute heat to other 0 rooms (up to 2 can be fitted)







*when installed with a vertical flue kit on NG





GF1500L Greenfire™ Extra Large Gas Fireplace

The Regency Greenfire provides an immense linear view of the best in class flame and log package that Regency currently offers. Perfect for contemporary spaces and generous living areas, heat is distributed throughout the home with maximum efficiency. The black enamel reflective panels further accentuate the fire – drawing friends and family closer to stay a while longer.

STANDARD FEATURES

- Natural gas
- Direct vent room sealed technology
- Wide landscape fire with driftwood log set
- Realistic ceramic glowing ember bed
- Black enamel reflective side panels
- 3-speed fan
- Electronic ignition
- RF Remote control
- 10.8kW NG / 10.7kW LPG

GF1500L Technical Specifications on Page 22.

OPTIONS

- Contemporary fascia in black or brushed stainless steel
- Premium black glass fascia
- Clean edge finish in black or brushed stainless steel (no fascia required)
- 15mm trim for clean edge finish
- Black or stainless steel inner trim to mix and match
- Framing kit for ease of installation
- LPG/ULPG conversion kit
- Horizontal or vertical flue
- AstroCap[™] Venting System for horizontal termination
- Heat distribution kit & air duct to distribute heat to other rooms



*when installed with a short horizontal flue kit on NG

GF900L Greenfire™ Large Gas Fireplace

The Regency Greenfire adds modern expression to any living space with today's sleek, linear styling. This series features seamless design and beautiful wide angle flames set with a coastal driftwood log fire. Efficient, clean-burning zone heating has never been more stylish!

STANDARD FEATURES

- Natural gas
- Direct vent room sealed technology
- Wide landscape fire with driftwood log set
- Realistic ceramic glowing ember bed
- Black enamel reflective side panels
- 3-speed fan
- Electronic ignition
- RF Remote control
- 7.8kW NG / 6.3kW LPG

GF900L Technical Specifications on Page 22.

OPTIONS

- Contemporary fascia in black or brushed stainless steel
- Premium black glass fascia
- Clean edge finish in black or brushed stainless steel (no fascia required)
- 15mm trim for clean edge finish
- Black or brushed stainless steel inner trim to mix and match
- Stainless steel reflective side panels
- Framing kit
- LPG conversion kit
- Horizontal or vertical flue
- AstroCap[™] Venting System for horizontal termination



*when installed with a short horizontal flue kit on NG







GF900C Greenfire™ Large Gas Fireplace

The Regency Greenfire adds modern expression to any living space with today's sleek, linear styling. This fireplace features seamless design and beautiful wide angle flames set on a full bed of shimmering crystals and volcanic stones. Efficient, clean-burning zone heating has never been more stylish!

STANDARD FEATURES

- Natural gas
- Direct vent room sealed technology
- Wide landscape fire with stones and crystals
- Black enamel reflective side panels
- 3-speed fan
- Electronic ignition
- RF Remote control
- 6.9kW NG / 6kW LPG

GF900C Technical Specifications on Page 22.

OPTIONS

- Contemporary fascia in black or brushed stainless steel
- Premium black glass fascia
- Clean edge finish in black or brushed stainless steel (no fascia required)
- 15mm trim for clean edge finish
- Black or brushed stainless steel inner trim to mix and match
- Stainless steel reflective side panels
- Framing kit
- LPG conversion kit
- Horizontal or vertical flue
- AstroCap[™] Venting System for horizontal termination



*when installed with horizonta flue kit on NG

GF900L, GF900C, GF1500L, GF1500LST

DESIGN OPTIONS



Black inner trim for clean edge finish



Brushed stainless steel inner trim for clean edge finish



15mm trim in black



Fascia in black



Fascia in brushed stainless steel



Fascia in black with optional brushed stainless steel inner trim

FINISHES



Fascia in brushed stainless steel with optional black inner trim



Fascia in premium black glass



Fascia in premium black glass with optional brushed stainless steel inner trim

FASCIA DIMENSIONS

Fascia dimensions (mm)		GF1500L		GF900L/GF900C	
	Width	Height	Width	Height	
Clean edge finish option (no fascia)	1267	459	1002	446	
Fascia and inner trim in black or brushed stainless steel	1359	549	1091	536	
Glass fascia in black or with brushed stainless steel inner trim	1460	654	1192	641	
15mm Finishing trim	1287	480	1020	467	







Black

Brushed Stainless Steel

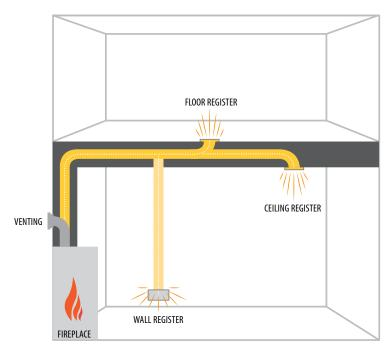
Premium Black Glass

Why choose a Direct Vent Fireplace?

A Regency direct vent gas fireplace is the perfect heating solution for your renovation or new construction project. In just three easy steps, you can have a Regency Gas Fire almost anywhere in your home - no chimney needed! Direct vent fireplaces can be flued vertically or out through an external wall, making them ideal for multi-storey homes where conventional vertical flues are not practical. Drawing air from outside the home for combustion, rather than warm room air, means greater heating efficiency.

HEAT DISTRIBUTION KIT

Increase the effectiveness of your fireplace by dispersing warm air from the fireplace to remote locations in the same room or other rooms in your home by using the heat distribution kit.



Optional Heat Distribution Kit Suitable for the Greenfire™ range, Mansfield™ and Montrose Wood Fireplaces.

1-2-3 INSTANT FIREPLACE

No chimney? No problem! The Regency Zero Clearance range enables you to have a gas log fire installed into a timber or steel framed/plasterboard "mock" chimney breast without the expense and effort of a purpose built brick chimney.



Mansfield[™] Non-Clean Air Large Wood See-Through Fireplace

This see-through fireplace gives you 2x the viewing area and 2x the control. The Mansfield is designed to fit into a custom built wall without a brick fireplace or chimney, ensuring it can be featured in any room, while adding ambience and style. The large glass doors provide an exceptional view of the fire whilst complementing the décor of any home. As a slow combustion heater the unit can be controlled to maximize heat output as well as wood usage.

0

Ο

0

Ο

Ο

OPTIONS

be used

STANDARD FEATURES

- Large see-through glass viewing area (790mm x 310mm)
- Draft control, accessible on each side, with airwash
- Removable door handle tool
- Wood loading ability, on each side
- Stainless steel andirons
- 5mm steel firebox lined with high quality firebrick
- Zero clearance box included
- Low emissions: 1.3 g/kg
- 63% efficiency

Mansfield Technical Specifications on Page 23.

This is a non-clean air model and can only be installed on properties over 2 hectares.

Slim line finishing trims available (30mm & 50mm)

Base frame kit - raises unit 300mm on sturdy steel frame

Heat distribution kit with flexible ducting, up to 2 can

Regency triple skin, zero clearance, wood fire flue kit

available (must be used with this appliance)

Outside air kit with flexible ducting















Montrose Non-Clean Air Large Wood Fireplace

Designed for modern living, the Regency Montrose will add ambience and enjoyment to any room. The large viewing glass with black etched edge provides an exceptional view of the fire whilst complementing the décor of any home. The Montrose is designed to fit into a custom built wall without a brick fireplace or chimney ensuring it can be featured in any room. As a slow combustion heater the unit can be controlled to maximize heat output as well as wood usage.

STANDARD FEATURES

- Large glass viewing area (790mm x 310mm)
- Single draft control with airwash
- Removable door handle tool
- 5mm steel firebox lined with high quality firebrick
- Stainless steel andiron
- Clean front trim
- Zero clearance box included
- Low emissions: 1.2g/kg
- 62% efficiency

Montrose Technical Specifications on Page 24.

OPTIONS

- Black 4 sided fascia
- Slim line finishing trims available (15mm & 50mm)
- Base frame kit raises unit 300mm on sturdy steel frame
- Heat distribution kit with flexible ducting, up to 2 can be used
- Outside air kit with flexible ducting
- Triple skin, zero clearance, wood fire flue kit available

This is a non-clean air model and can only be installed on properties over 2 hectares.



HZO42 Horizon Outdoor Gas Fireplace

Create your own sophisticated, contemporary outdoor area with a Regency outdoor gas fire. The dramatic Horizon outdoor fireplace, delivers beautiful wide angle flames amplified by a reflective stainless steel body and a choice of firebeds to reflect your style.

STANDARD FEATURES

- Natural gas or LPG Ο
- Stainless steel faceplate & firebox Ο
- Stainless steel burner covered with copper crystals 0
- Tempered glass wind shield Ο
- Stainless steel heat deflector 0
- Easy access on/off switch 0
- Electronic ignition Ο
- Seasonal weather cover Ο
- Approved for outdoor installation only 0
- No venting required Ο

OPTIONS

- Black crystals Ο
- Ceramic garden stones
- Ceramic log set Ο
- Steel framing kit 0

OUTDOOR FIREPLACE FIREBED OPTIONS





Black Reflective Crystals

Copper Crystals



Volcanic Stones



Ceramic Garden Stones





Ceramic Log Set

HZO42 Technical Specifications on Page 25.



PTO30 Plateau™ Outdoor Gas Burner

For custom applications, the Regency Plateau™ outdoor gas burner brings design versatility to any outdoor landscape.

STANDARD FEATURES

- Natural gas
- Stainless steel 760mm linear burner covered with black crystals
- Electronic ignition
- Safety valve (turns gas off if flame goes out)
- o Burner cover
- Approved for outdoor installation only
- No venting required

OPTIONS


- Copper crystals
- Volcanic stones
- Ceramic log set
- Tempered glass wind shield (4-pc)
- LPG conversion kit

PTO30 Technical Specifications, visit www.regency-fire.co.nz









PTO30CFT Plateau[™] Outdoor Firetable

Ideal for entertaining, the linear design of the Plateau™ Firetable leaves plenty of room for family and friends to gather around. The unflued Plateau offers thoughtful details like flame adjustment, bottle storage, exquisite glass wind shield and dining leaf to name a few.

STANDARD FEATURES

- 0 LPG
- Stainless steel table top 0
- Stainless steel 760mm linear burner (47MJ) covered 0 with black crystals
- Electronic ignition 0
- Manual flame height adjustment 0
- Safety valve (turns gas off if flame goes out) 0
- Converts to outdoor table with optional burner cover Ο
- LPG bottle access & storage (4.5kg bottle) 0
- Tempered glass wind shield Ο
- Approved for outdoor installation only 0

OPTIONS

- 0 Copper crystals
- Ceramic log set 0
- Volcanic stones Ο
- Natural gas conversion kit 0

Plateau PTO30CFT Technical Specifications on Page 25.



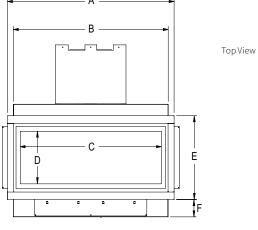
NOTE: All PTO30CFT Coffee Table images are shown without mandatory legs.

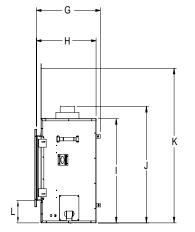
- Dining leaf burner cover

Technical Specifications Direct Vent Gas Fireplaces GF900C / GF900L / GF1500L / GF1500LST

DIMENSIONS (MM)

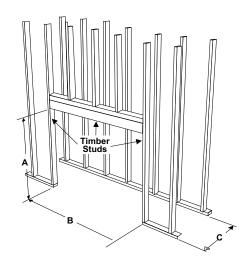
FrontView

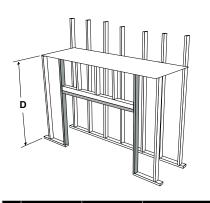




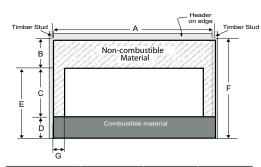
	GF1500LST	GF1500L	GF900L/GF900C
Α	1439	1359	1091
В	1267	1263	995
С	1152	1152	889
D	346	345	332
Е	549	549	536
F	194	113	113
G	516	562	560
н	477	525	522
Ι	844	737	725
J	920	824	795
К	1005	1094	1082
L	241	159	160

FRAMING





	GF1500LST	GF1500L	GF900L/GF900C
Α	1011	1095	1089
В	1545	1394	1127
С	516*	568	552
D	n/a	1225	1151
*Consult manual for additional information			



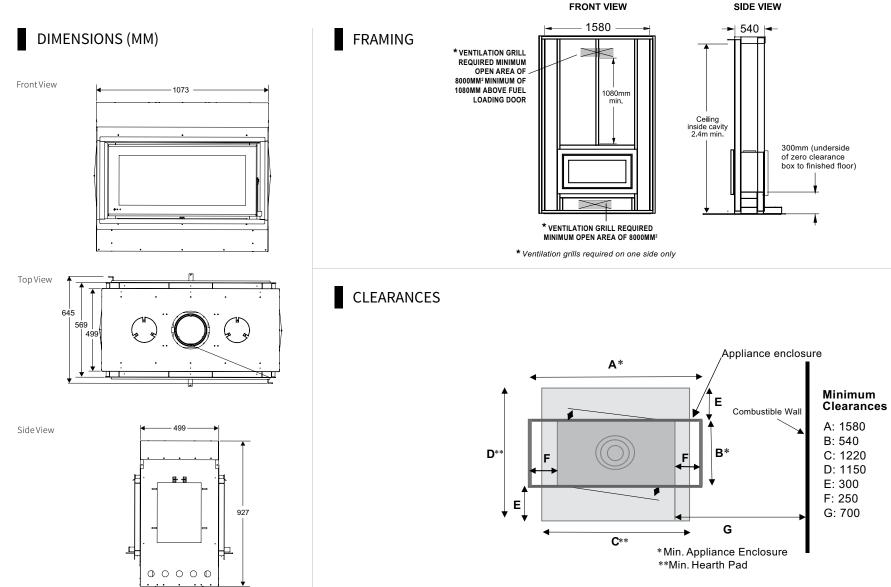
Combustible Requirements	GF1500LST	GF1500L	GF900L/ GF900C
А	1583	1432	1165
В	330	502	502
С	457	459	451
D	241	159	156
E	698	617	606
F	1028	1119	1108
G	158	83	83

Optional framing kit available. See manual for details.

*Consult manual for additional information

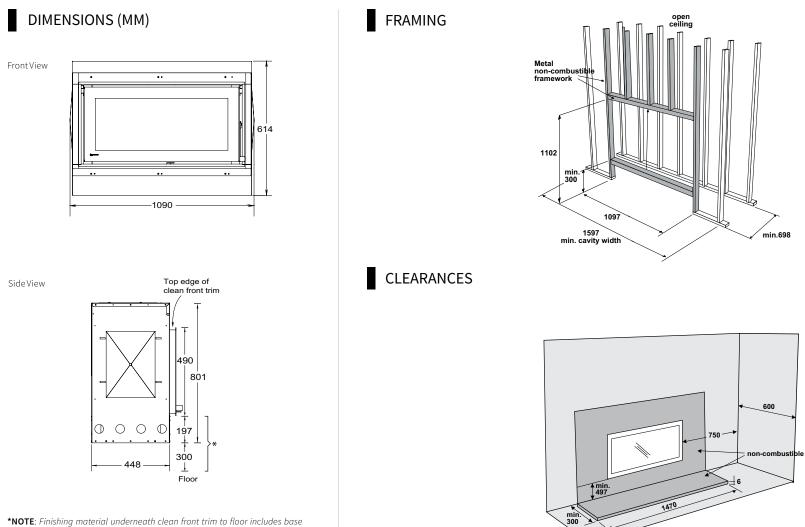
Inbuilt Wood Fireplaces

Mansfield



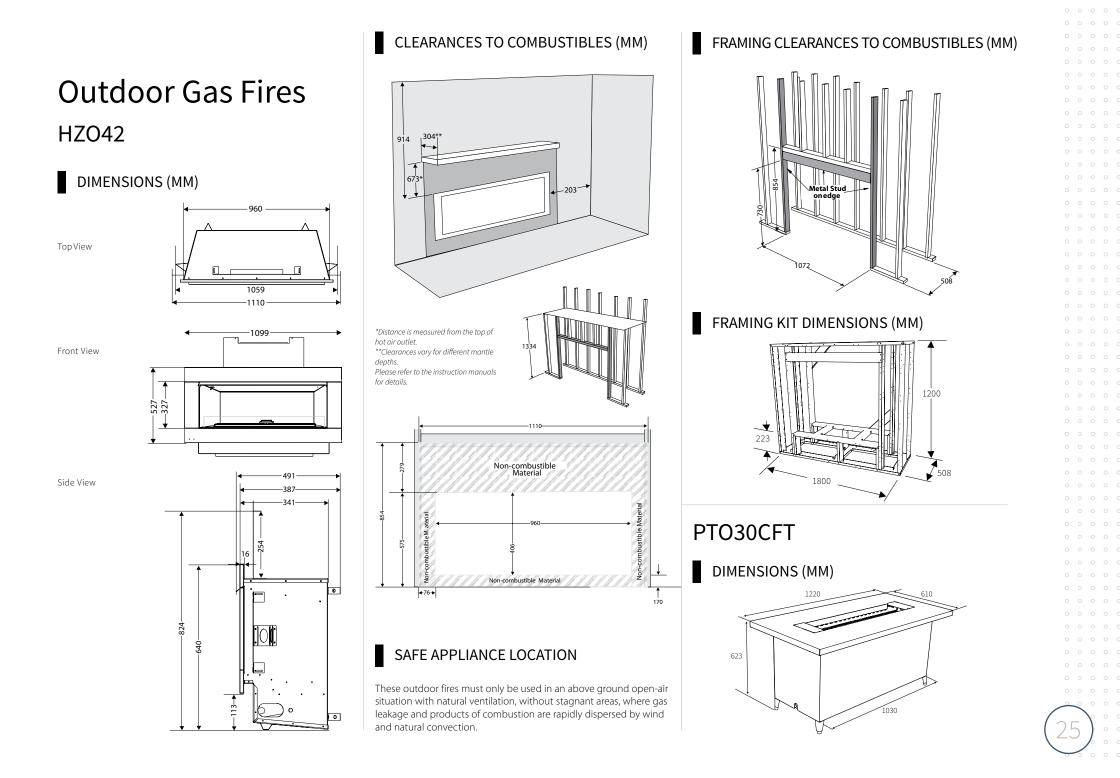
Inbuilt Wood Fireplaces

Montrose (with standard clean front trim)



support of 300mm, therefore minimum 497 mm is required.

°**(**24



Accessories

REMOTE CONTROLS

The RF (Radio Frequency) Remote Control is programmable up to 7 days a week, including two time zones per day. The remote can be operated from another room, automatically modulating the temperature of your Gas Fire, increasing efficiency and reducing running costs. It also allows you to set and maintain a desired temperature, as well as adjust the flame height and fan speed.



FireGenie® remote control

ASTROCAP™

26

(FOR DIRECT VENT HORIZONTAL TERMINATION ONLY)

The patented AstroCap will finish off the flue system on the outside of your home making it far more attractive than traditional flue systems. The AstroCap can even be painted to match your home.



AstroCap[™] horizontal venting system (311mm X 311mm)

Enjoy your Regency – for life, with our Lifetime Warranty.

You'll be happy with your Regency for years to come, our Limited Lifetime Warranty guarantees it. Not only have we invested in quality workmanship, the finest materials and durable heavy-duty construction but we have carefully selected a dealer network that is committed to your satisfaction.

All Regency gas fires pass stringent Australian and New Zealand testing standards. We know that you will be as proud of your Regency as we are.

Limited Lifetime Warranty covers the following components: Combustion chamber, heat exchanger, burner tubes and glass (thermal breakage). Refer to owner's manual for details.



NOTE: All product specifications are subject to change without notice. Before installing refer to the relevant product manual for full and up to date information. Stainless steel inner panels will naturally change tone over time. Heating capabilities of units are affected by: drafts under doorways or through flooring, large glass areas not covered by heavy drapes, ceiling heights greater than 2.4m or cathedral type ceilings, poor or no insulation and geographical locations.



Design yous own FIREPLACE WITH REGENCY

At Regency, we're all about helping you find the right fire for your home and style. Our beautiful New Zealand website showcases dozens of inspirational images, to show you how our fireplaces accentuate any living area.

To make it even easier for you to choose, we have a customisation tab, so you can see the many different options of fascia's, trims and firebeds on offer.

So go ahead, design your perfect living area, we've made it easy!

Greenfire GF900C

The Reparty Generation testion gain frequencies and the contents expression to any fixety spaces with trading's simulty frequency hypergy. This takks features expection, despite and howoldful write angles formed and on prior theories of a constant die theorem langther or a dubt heart of adversarial grant grant grant and the prior theory of the same how every more taken and the theorem theory of the dubt taken of a dubt more theorem and the prior theory of the same how the same more taken and the theorem theorem and the same taken and the same taken and the same taken and the same taken and the taken and the theorem and the same taken and taken



Fedd

Device

Firebed + Eack crystals

C Volcanic stores

www.regency-fire.co.nz

for your nearest dealer visit: www.regency-fire.co.nz or call 0800 161 161



NZ Distributor: Aber Holdings Ltd 17 Mainstreet Place, PO Box 10095, Te Rapa Hamilton 3241 New Zealand Phone: +64 7849 7585 Email: sales@aber.co.nz

Disclaimer: Appearance of flames varies with installation and fuel type. Star ratings vary based on flue type and configuration.

©2016 FPI Fireplace Products International Ltd. Regency[®], Greenfire[™] and Astrocap[™] are registered or proprietary trademarks of FPI Fireplace Products International Ltd. All rights reserved. MM440-05/17 your Regency dealer